

UPGRADING YOUR PACER ACCOUNT

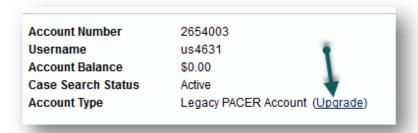
The next generation (NextGen) of CM/ECF provides a new logon module that allows you to use your PACER account to access PACER and any NextGen court in which you are allowed to file. To activate this feature, you must have an upgraded PACER account. If your PACER account was created prior to August 2014, you must upgrade it following the steps listed below. As courts move to NextGen CM/ECF, you will also need to link any existing CM/ECF e-filing accounts in these courts to your upgraded PACER account (see Linking your CM/ECF Account to your Upgraded PACER Account (Bankruptcy and District courts) or Linking your CM/ECF Account to your Upgraded PACER Account (Appellate courts) for instructions).

Upgrading PACER Account

- STEP 1 Go to www.pacer.gov.
- STEP 2 Click Log in to Manage PACER Account at the top



- STEP 3 Log on with your current PACER user name and password.
- Your account type may be listed as **Legacy PACER Account** (if created prior to August 11, 2014). Click the **Upgrade** link.



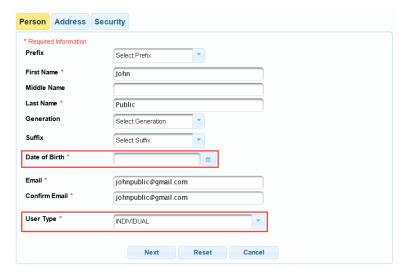
If your account type is listed as **Upgraded PACER Account**, you already have an upgraded account and no action is required.

You are directed to the Upgrade PACER Account page. Verify your personal information and update/enter all required information in each tab (**Person**, **Address**, and **Security**).

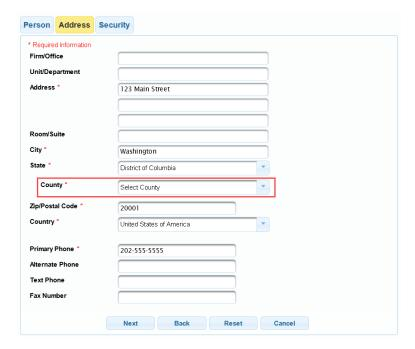
Person Tab: Enter your date of birth, and then from the **User Type** list, select a user type, if one was not previously selected. Select the user type that best describes the individual or organization associated with this account. The user type information is used for statistical purposes.



For example, if this is a personal account, select **INDIVIDUAL** from the **User Type** list. Click **Next**.



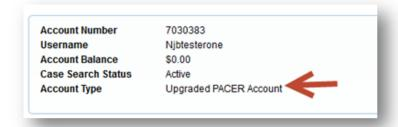
Address Tab: To complete the address information, from the **County** list, select your county. Click **Next**.



Security Tab: Create a new user name, password, and security questions. Click Submit.



STEP 6 Your PACER account is now upgraded. A dialog box displays confirming the upgrade was successful. **NOTE**: You are no longer able to use your old PACER user name and password.



Note: Be sure to link with your CM/ECF account on or after March 7, 2022.

For additional assistance, please contact the PACER Service Center at 1-800-676-6856.